

PLANT SCHEDULE Prepared by ecodesign Pty Ltd

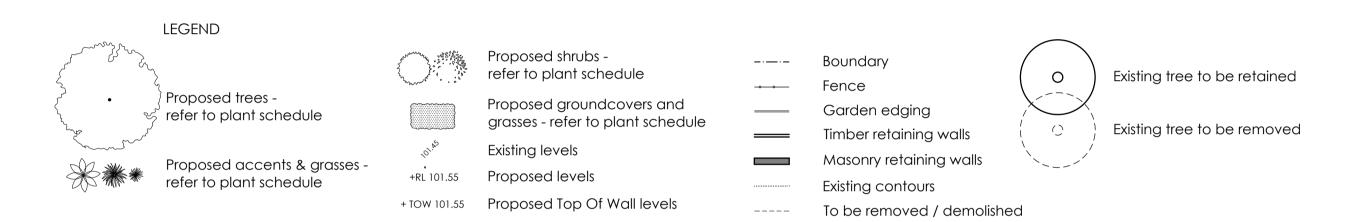
	70					
SYMBOL	BOTANICAL NAME	COMMON NAME	QUANTITY	POT SIZE	MATURE SIZE	
DĦ	Dianella tasmanica 'Tasred'*	Tasred Flax Lily	17	150mm	0.40m	
LI	Lomandra longifolia 'Katrinus Deluxe'*	Mat Rush (Heavy clay soils tolerant)	4	150mm	0.75m	
Mlg	Magnolia grandiflora 'Little Gem'	Little Gem Magnolia	1	451	4m	
Mp	Murraya paniculata	Orange Jessamine	6	200mm 150mm	3m 0.1m 1m	
Vh	Viola hederacea*	Native Violet	5			
Wg	Westringia glabra (Compact)*	Compact Westringia	4	200mm		
	*Australian Native Species					

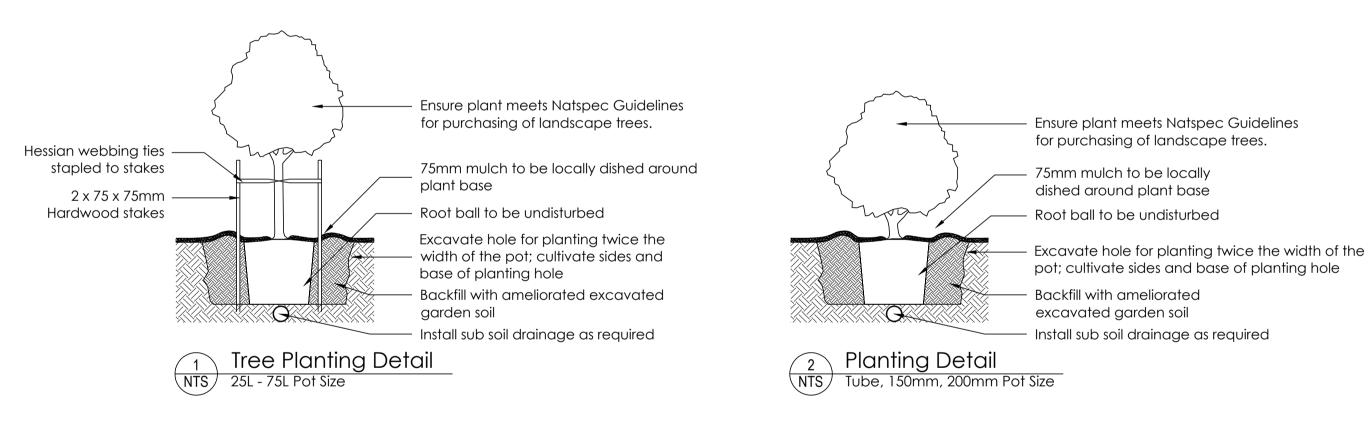
AREA CALCULATIONS

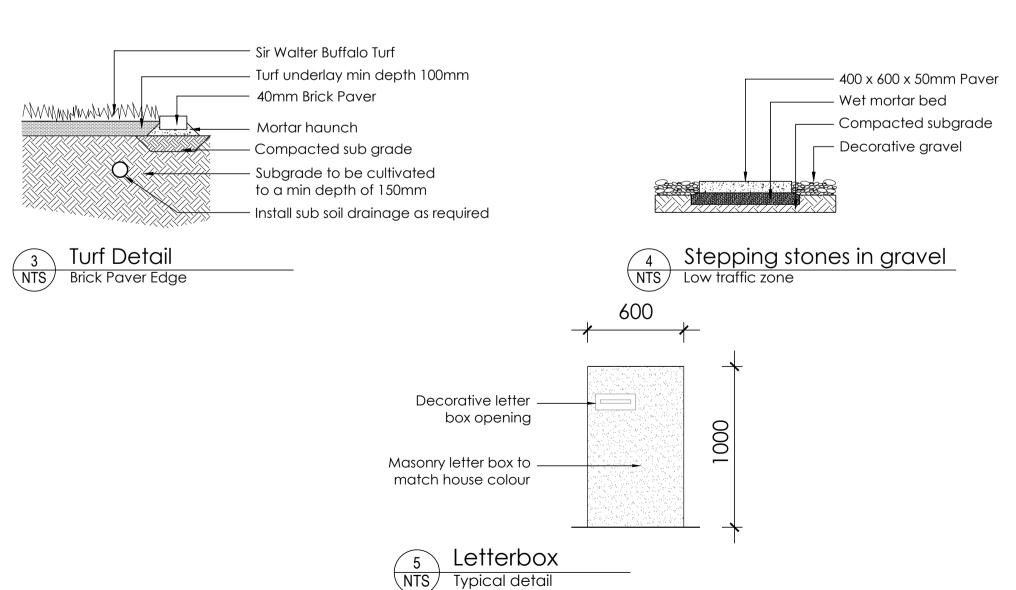
SITE AREA - 491.1 m²

LANDSCAPED AREA

MINIMUM REQUIRED - 20% (98.2m²) PROPOSED - 34.76% (170.73 m²)







A B	SUBMITTED TO CLIENT FOR COMMENT SUBMITTED TO CLIENT FOR COMMENT	KA KA		24-06-22 24-06-22		PO Box 8136, Baulkham Hills, NSW 2153 Ph: (02) 9680 7712 Fax: (02) 9680 7705 Email: info@ecodesign.com.au Web: www.ecodesign.com.au Member of the Australian Institute of Landscape Designers and Managers	31 EARLS AVENUE, RIVERWOOD, NSW	NEW RESIDENCE DRAWING LANDSCAPE DETAILS			
					1. Do not scale from drawings 2. Verify all measurements on site 3. Notify ecodesign of any inconsistencies 4. Copyright @ ecodesign. All rights reserved 5. Drawing remains the property of ecodesign	6. All work to comply with relevant Australian Standards or Building Code of Australia 7. All work to be performed by a suitably qualified tradesperson 8. For application purposes only - NOT FOR CONSTRUCTION	MR CHONG BENG E HO & MRS JENNIE C CAI	1:10	00 @ A2 DA	L - 02 DATE 24-06-22	B B